Drawing

常用套件组合 / Set general introduction


H6B-TS-RO

H6B-SGR-LB

H6B-TG-RO

正面进线/Top entry

HE系列6回路接插件套件 HE series 6 Poles of connector



工作电流: 16A 工作电压: 400/500V 阻燃等级(据UL94): V0 防护等级:IP65 接线形式:螺钉压接 弹片压接 冷压针压接 电缆入口可选螺纹: M20, PG16, PG21 Rated current: 16A

Rated voltage: 400/500V Flammability acc. to UL94: V0 Degree of protection acc. to DIN40 050: IP65

Spring terminal Crimp terminal

Thread: M20, PG16, PG21

Terminal: Screw terminal



H6B-AG-LB

HDC-HE-006-1D

侧面进线/Side entry

H6B-TG-RO

H6B-SGR-LB

HDC-HE-006-4D

正面进线/Top entry







HDC-HE-006-3D 正面进线/Top entry 侧面进线/Side entry



H6B-TS-RO



H6B-AD-LB

侧面进线/Side entry



常用套件组合 / Set general introduction

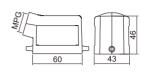
配套外壳 / Suit hood/housing

| H6B 上壳 螺纹 | 图纸 | H6B 底座 | 螺纹 | 型号 |
|-----------------|---------|-------------|--------|------|
| H6B hood Thread | Drawing | H6B housing | Thread | Type |

外壳上壳: 侧面进线



H6B-TS-RO PG13.5 PG13.5 PG16 PG16 M20 M20

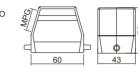


外壳底座: 开孔安装





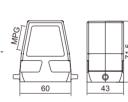
PG13.5 PG13.5 PG16 PG16 M20 M20



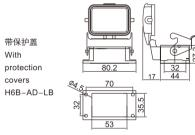


H6B-TSH-RO-PG21 PG21 PG29 PG29 M25 M25

高结构/High



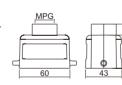




外壳上壳:顶部进线



PG16 PG16 M20

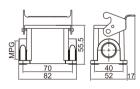






外壳底座: 表面安装

H6B-SGR-LB PG13.5 PG16 PG16 M20 M20





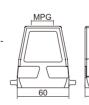
高结构/High construction H6B-TGH-RO-PG16 PG21 PG29 M25

PG16


PG21

PG29

M25



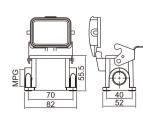
外壳底座: 表面安装 Surface mounted: Side entry





protection covers H6B-SDR-LB PG13.5 PG13.5 PG16 PG16 M20 M20


带保护盖





www.crop-group.cn

常用套件组合 / Set general introduction

HE系列10回路接插件套件 HE series 10 Poles of connector

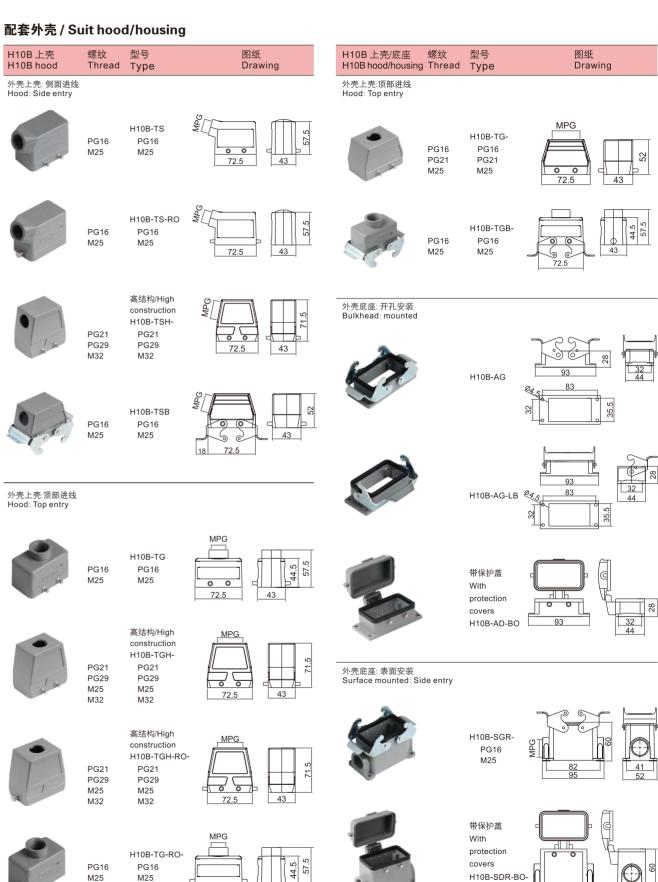












PG16

M25

H16B-TG

PG21

M25

M32

PG21


M25

M32

常用套件组合 / Set general introduction

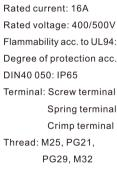
常用套件组合 / Set general introduction


HE系列16回路接插件套件(带双扣) HE series 16 Poles of connector(With 2 levers)

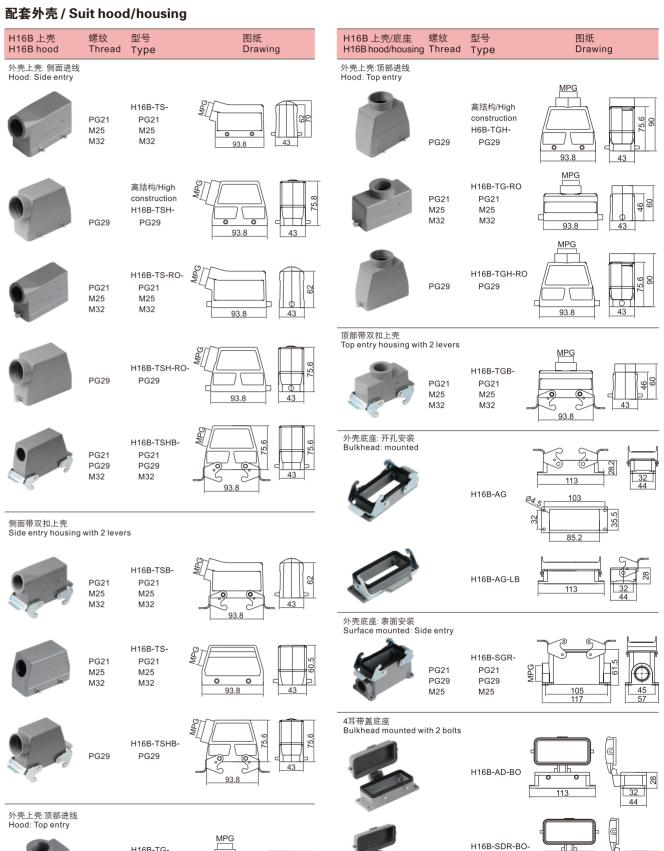


工作电流: 16A 工作电压: 400/500V 阻燃等级(据UL94): V0 防护等级: IP65 接线形式:螺钉压接 弹片压接 冷压针压接 电缆入口可选螺纹: M25, PG21, PG29, M32

Rated voltage: 400/500V Flammability acc. to UL94: V0 Degree of protection acc. to DIN40 050: IP65 Terminal: Screw terminal







PG21

PG29

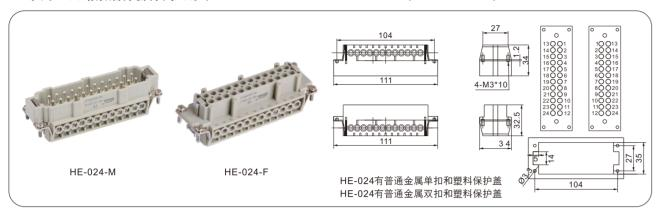
M25

PG21

PG29

常用套件组合 / Set general introduction

HE系列24回路接插件套件(带双扣) HE series 24 Poles of connector(With 2 levers)



工作电流: 16A 工作电压: 400/500V 阻燃等级(据UL94): V0 防护等级:IP65 接线形式:螺钉压接 弹片压接 冷压针压接 电缆入口可选螺纹: PG21, PG29, M32

Rated current: 16A Rated voltage: 400/500V Flammability acc. to UL94: V0

Degree of protection acc. to

DIN40 050: IP65

Terminal: Screw terminal Spring terminal Crimp terminal

Thread: PG21, PG29, M32





配套外壳 / Suit hood/housing

| H24B 上壳 H24B hood | 螺纹 Thread | 型号 Type | 图纸 Drawing | H24B 上壳/底座 H24B hood/housing | 螺纹 Thread | 型号 Type | 图纸 Drawing |
|--------------------------------|--------------------|--------------------------------|--|---------------------------------|--------------|---|---------------|
| 外壳上壳: 侧面进线 Hood: Side entry | | | _ | 外壳上壳:顶部进线 Hood: Top entry | | | |
| (98) | PG21 M25 M32 | H24B-TS- PG21 M25 M32 | 20 0 0 0 0 0 0 0 0 0 0 0 0 0 0 0 0 0 0 | | PG29 | 高结构/High construction H24B-TGH- PG29 | MPG |



高结构/High

construction

H24B-TSH

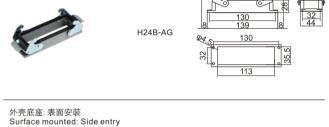
PG29











高结构/High

H24B-TGH-

PG21

PG29

M32

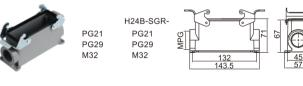
PG21

PG29

M32



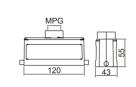
外壳底座: 开孔安装 Bulkhead: mounted

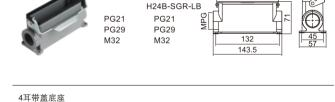




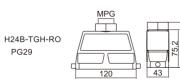
外壳上壳:顶部进线





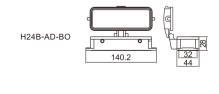






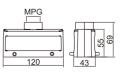


Bulkhead mounted with 2 bolts

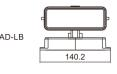




H24B-TG-PG21 PG21 M25 M25







配套外壳 / Suit hood/housing



H24B hood 外壳上壳:顶部进线

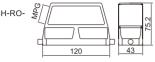
H24B 上壳

Drawing

外壳上壳: 侧面进线

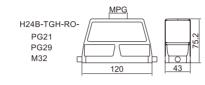


H24B-TSH-RO-PG21 PG29 PG29 M32



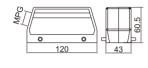


PG21 PG29





H24B-TS-PG21 M32





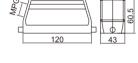
H24B-TGH-RO-2*PG21

常用套件组合 / Set general introduction

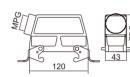
Thread Type



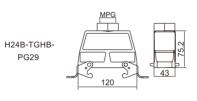
PG21 M32





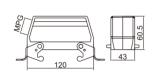




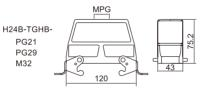




H24B-TSB PG21





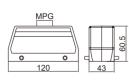


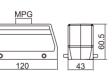
外壳上壳:顶部进线 Hood: Top entry

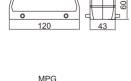


H24B-TG-PG21 M32

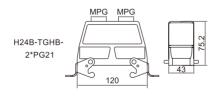
H24B-TG-RO-PG21



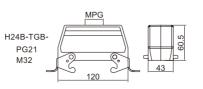













HE系列32回路接插件套件(带单双扣) HE series 32 Poles of connector(With 1, 2 levers)



工作电流: 16A 工作电压: 400/500V 阻燃等级(据UL94): V0 防护等级: IP65 接线形式:螺钉压接 弹片压接 冷压针压接 电缆入口可选螺纹: M32, PG29 Rated current: 16A Rated voltage: 400/500V Flammability acc. to UL94: V0 Degree of protection acc. to DIN40 050: IP65 Terminal: Screw terminal Spring terminal Crimp terminal

Thread: M32, PG29





H32B-AG







H32B-TG-RO

HDC-HE-032-1 侧面进线/Side entry

H32B-AG

HDC-HE-032-2 正面进线/Top entry

HDC-HE-032-1D 侧面进线/Side entry

HDC-HE-032-2DB 正面进线/Top entry

H32B-TS-PG29



H32B-TG-PG29



H32B-TS-RO



H32B-TG-RO



H32B-SGR-PG29

HDC-HE-032-3

侧面进线/Side entry



HDC-HE-032-4

正面进线/Top entry

H32B-SGR-LB



H32B-SDR-LB

HDC-HE-032-3D HDC-HE-032-4DB 正面进线/Top entry 侧面进线/Side entry

常用套件组合 / Set general introduction

配套外壳 / Suit hood/housing

| H32B上壳/底座 螺纹 | 型号 | 图纸 |
|------------------------------|------|---------|
| H32B hood/housingThread | Type | Drawing |
| 1132B1100d/110d3illig1111Cdd | Type | Drawing |

外壳上壳: 侧面进线 Hood: Side entry



外壳底座: 开孔安装 Bulkhead: mounted

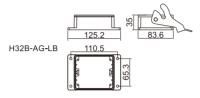


H32B-TS-PG29 PG29 M32 M32







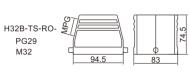




M32

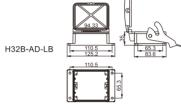
PG29

M32









外壳上壳:顶部进线

外壳底座: 表面安装 Surface mounted: Side entry

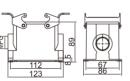


H32B-TG-PG29 PG29 M32 M32



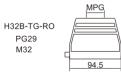






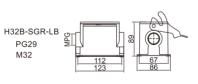


PG29









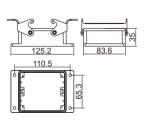
外壳底座: 开孔安装 Bulkhead: mounted



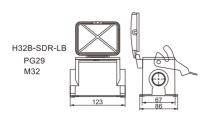
H32B-AG

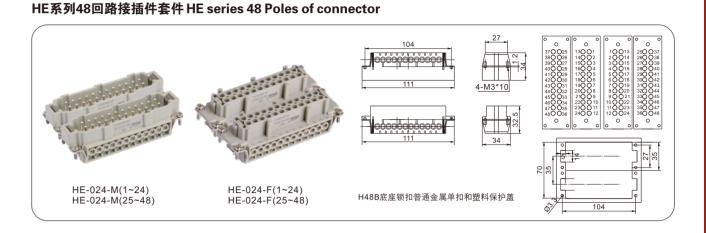
PG29

M32










工作电流: 16A 工作电压: 400/500V 阻燃等级(据UL94): V0 防护等级: IP65 接线形式:螺钉压接 弹片压接 冷压针压接 电缆入口可选螺纹: PG29, PG36, M40 Rated current: 16A Rated voltage: 400/500V Flammability acc. to UL94: V0 Degree of protection acc. to DIN40 050: IP65 Terminal: Screw terminal Spring terminal Crimp terminal Thread: PG29, PG36, M40





HDC-HE-048-1

侧面进线/Side entry





H48B-TG-RO

H48B-AD-LB H48B-SGR-LB

HDC-HE-048-2DB HDC-HE-048-3 HDC-HE-048-4DB 正面进线/Top entry 侧面进线/Side entry 正面进线/Top entry

www.crop-group.cn

配套外壳 / Suit hood/housing

| H48B 上壳/底座 | 螺纹 | 型号 | 图纸 |
|-------------------|--------|------|---------|
| H48B hood/housing | Thread | Type | Drawing |
| | | | |

外壳上壳: 侧面进线 Hood: Side entry



PG29 H48B-TS-RO-PG29 PG36 H48B-TS-RO-PG36 M40 H48B-TS-RO-M40





外壳上壳:顶部进线 Hood: Top entry



PG29 H48B-TG-RO-PG29 PG36 H48B-TG-RO-PG36 M40 H48B-TG-RO-M40





外壳底座: 开孔安装 Bulkhead: mounted



H48B-AG-LB







H48B-AD-LB





外壳底座: 表面安装 Surface mounted: Side entry



PG29 PG36 M40

PG29

PG36

M40

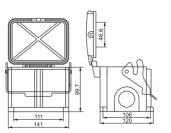
H48B-SGR-LB-PG29 H48B-SGR-LB-PG36 H48B-SGR-LB-M40







H48B-SDR-LB-PG29 H48B-SDR-LB-PG36 H48B-SDR-LB-M40



HEE INSERT SERIES

HEE插体系列

CROP TECHNOLOGY GROUP

WOO ELECTRIC

高密度连接器

28